ECE 574 – Cluster Computing Lecture 5

Vince Weaver

https://web.eece.maine.edu/~vweaver

vincent.weaver@maine.edu

11am Barrows 133

30 January 2024

Announcements

- HW#2 was posted
- If you missed getting an account slip for the homework assignment, let me know



Computer Architecture Review



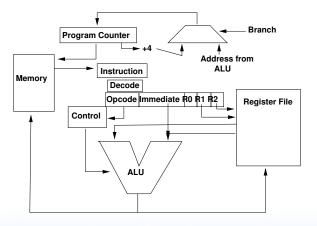
Parallel Computing – Single Core

- Most code written for serial execution, one step at a time
- You can re-write it to try to do things in parallel (we'll get to that)
- What if the hardware could take your serial code and try to get parallelism out of it for you?



Simple CPUs

- Ran one instruction at a time.
- Could take one or multiple cycles (Instructions per Cycle (IPC) 1.0 or less)
- Example single instruction take 1-5 cycles?





Code Example – C

```
int i;
int x[128];
for(i=0;i<128;i++) {
    x[i]=0;
}
```



Optimizing Compiler

- First attempt at optimization is to have compiler generate optimal assembly code
- Even today good compilers can often be beaten by skilled assembly language programmers



Code Example – ARM assembly

mov	r0,#0	;	i=0
loop:			
ldr	r1,=x	;	point r1 to X array
lsl	r2,r0,#2	;	r2=i*4
mov	r3,#0	;	value to store
str	r3,[r1,r2]	;	X[i]=0
add	r0,r0,#1	;	i=i+1
\mathtt{cmp}	r0,#128	;	check if reached 128
bne	loop	;	loop if not equal
.bss			
.lcomm	x,128,4	;	reserve room for 128 ints



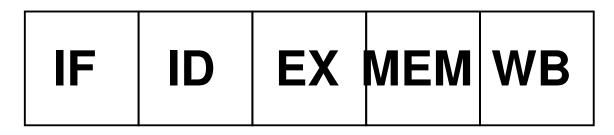
Possible Optimizations

- Constant propagation?
- Code hoisting?
- ARM optimizations barrel shifter auto-increment
- Loop unrolling?
- Writing 64-bits of zeros rather than 32-bits



Pipelined CPUs

- 5-stage MIPS pipeline
- From 2-stage to Pentium 4 31-stage
- Example single instruction always take 5 cycles? But what about on average? (Theoretical max IPC 1.0)





Pipelined CPUs

- IF = Instruction Fetch. Fetch 32-bit instruction from L1-cache
- $\bullet \mathsf{ID} = \mathsf{Decode}$
- EX = execute (ALU, maybe shifter, multiplier, divide) Memory address calculated
- MEM = Memory if memory had to be accessed, happens now.
- WB = register values written back to the register file



Data Hazards

Happen because instructions might depend on results from instructions ahead of them in the pipeline that haven't been written back yet.

- RAW "true" dependency problem. Bypassing?
- WAR "anti" dependency not a problem if commit in order
- WAW "output" dependency not a problem as long as ordered
- RAR not a problem



Structural Hazards

• CPU can't just provide. Not enough multipliers for example



Control Hazards

- How quickly can we know outcome of a branch
- Branch prediction? Branch delay slot?



Branch Prediction

- Predict (guess) if a branch is taken or not.
- What do we do if guess wrong? (have to have some way to cancel and start over)
- Modern predictors can be very good, greater than 99%
- Designs are complex and could fill an entire class



Memory Delay

- Memory/cache is slow
- Need to bubble / Memory Delay Slot



The Memory Wall

- Wulf and McKee
- Processors getting faster more quickly than memory
- Processors can spend large amounts of time waiting for memory to be available
- How do we hide this?



Caches

- Basic idea is that you have small, faster memories that are closer to the CPU and much faster
- Data from main memory is cached in these caches
- Data is automatically brought in as needed. Also can be pre-fetched, either explicitly by program or by the hardware guessing.
- What are the downsides of pre-fetching?
- Modern systems often have multiple levels of cache. Usually a small (32k or so each) L1 instruction and data,



a larger (128k?) shared L2, then L3 and even L4.

- Modern systems also might share caches between processors, more on that later
- Again, could teach a whole class on caches



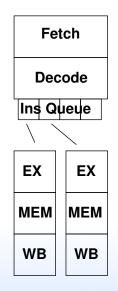
Exploiting Parallelism

- How can we take advantage of parallelism in the control stream?
- Can we execute more than one instruction at a time?



Multi-Issue (Super-Scalar)

- Decode up to X instructions at a time, and if no dependencies issue at same time.
- Dual issue example. Can have theoretical IPC of 2.0
- Can have unequal pipelines.





Out-of-Order

- Tries to exploit instruction-level parallelism
- Instead of being stuck waiting for a resource to become available for an instruction (cache, multiplier, etc) keep executing instructions beyond as long as there are no dependencies
- Need to insure that instructions commit in order
- What happens on exception? (interrupt, branch mispredict, etc)



- Register Renaming
- Re-order buffer
- Speculative execution / Branch Prediction?



SIMD / Vector Instructions

- Flynn's Taxonomy
- SISD single instruction, single data, your normal serial processor
- SIMD single instruction, multiple data one instruction can act on many values in parallel
- MISD multiple instruction, single data wavefront or pipeline? some debate about if this really exists
- MIMD sort of like a cluster



SIMD / Vector Instructions

- x86: MMX/SSE/SSE2/AVX/AVX2 semi-related FMA
- MMX (mostly deprecated), AMD's 3DNow! (deprecated)
- PowerPC Altivec
- ARM: Neon



SSE / x86

- SSE (streaming SIMD): 128-bit registers XMM0 -XMM7, can be used as 4 32-bit floats
- SSE2 : 2*64bit int or float, 4 * 32-bit int or float, 8x16 bit int, 16x8-bit int
- SSE3 : minor update, add dsp and others
- SSSE3 (the s is for supplemental): shuffle, horizontal add
- SSE4 : popcnt, dot product



AVX / x86

- AVX (advanced vector extensions) now 256 bits, YMM0-YMM15 low bits are the XMM registers. Now twice as many.
 Also adds three operand instructions a=b+c
- AVX2 3 operand Fused-Multiply Add, more 256 instructions
- AVX-512 version used on Xeon Phis (knights landing) and Skylake – now 512 bits, ZMM0-ZMM31



SSE example (From Wikipedia)

Doing a 4 element single-prevision vector add would take 4 separate floating point adds:

```
vec_res.x = v1.x + v2.x;
vec_res.y = v1.y + v2.y;
vec_res.z = v1.z + v2.z;
vec_res.w = v1.w + v2.w;
```

With SSE you only need one add instruction:

```
movaps xmm0, [v1] ; xmm0 = v1.w | v1.z | v1.y | v1.x
addps xmm0, [v2] ; xmm0 = v1.w+v2.w | v1.z+v2.z | v1.y+v2.y | v1.x+v2.x
movaps [vec_res], xmm0
```



Intrinsics

__m256i in1;

/* vmovdqa (%rcx),%ymm1 */
__m256i filter_avx = _mm256_load_si256((__m256i *)filter);



ARM NEON

- Cortex A8, optional on Cortex A9
- 64 or 128bit, but some procs break 128-bit into two operations
- 8, 16, 32-bit ints, single-precision floating point



ARM Scalable Vector Extension (SVE)

- Scale from 128 to 2048 bits transparently
- 32 scalable registers Z0-Z31, bottom 128 bits V0-V31 NEON registers
 16 mediante registere D0 D15 fault registere

16 predicate registers P0-P15, fault register

- int/double/float/half
- There are intrinsics
- Can also try -fvectorize with compiler
- SVE2 adds more instructions beyond HPC workloads UDOT – for machine learning



TBL and TBX – computer vision CADD and CMLA – baseband networking BDEP and BEXT – genomics MATCH and NMATCH – server



SIMD Benefits

• Can be faster (2, 4, 8, 16, etc. things at once)



SIMD Drawbacks

- Harder to code (assembly or clever compiler)
- Puts more pressure on memory.
- More registers to save at context switch

